

Collector Productivity Reports

Collector Productivity Reports



In this presentation we will review some of the collector productivity reports available within RMEx.

- Nightly Reports
 - Daily Collector Productivity and Analysis Part 1 and 2
 - Productivity Summary by User
 - User Productivity Smart Code Analysis
 - User Productivity Smart Code Summary
 - User Productivity Time Management
- Additional Productivity Reports
 - Account Processing Analysis
 - Account Processing Analysis by User
- Executive Dashboard
 - Automated Dashboard (today)
 - Activity Dashboard for a single date
 - Print 'Money' details on activity dashboard for today
 - Print details of Money for balance of month (Activity Dashboard)

Daily Collector Productivity and Analysis Part 1



Run Date: 03/13/13 2:30:37
Activity Date: 03/13/13 Page:

DAILY COLLECTOR ACTIVITY SUMMARY - PART 1

Company : 01 Quantrax RMEx GUI

-	ments		ission	4							New Accounts			
Today	MTD	Today	MTD	Amount	Number	Amount	Number	Amount	Number	Amount	Number	Amount	Number	
COLA-JOHN														
.00	.00	.00	.00	.00	0	.00	0	.00	0	.00	0	.00	0	
COL1-ANTON														
.00	192.21	.00	192.21	.00	0	.00	0	.00	0	.00	0	.00	0	
COL2-PETER														
.00	.00	.00	.00	.00	0	.00	0	.00	0	.00	0	.00	0	
COL3-LUIS														
.00	.00	.00	.00	.00	0	.00	0	200.00	1	.00	0	.00	0	
COL5-PAUL														
.00	.00	.00	.00	.00	0	.00	0	.00	0	.00	0	.00	0	
CO10-EDGAR					_		_		_				_	
.00	2100.00	.00	1050.00	.00	0	.00	0	.00	0	.00	0	.00	0	
GUSD-GUS DE							_		_					
.00	17650.00	.00	8825.00	.00	0	.00	0	.00	0	.00	0	.00	0	
HOUS-HOUSE					_		_		_					
420.00	12380.00	.00	7380.00	.00	0	.00	0	1628.55	6	12000.00	21	453197.00	158	

This report provide an overview of the performance of accounts assigned the designated collector code. It is important to remember the number of accounts worked, promised payments and post dated checks could have been set up by any collector.

This report shows todays totals and month to date totals for the following:

- Payments
- Commission
- Promises
- New Accounts





Run Date : 03/13/13 Page : 2 Activity Date : 03/13/13

TOTALS FOR DAILY COLLECTOR ACTIVITY SUMMARY

Company : 01 Quantrax RMEx GUI

	Today	MTD	-Balance of Month-
Payments:	420.00	32322.21	
rayments:	420.00	32322.21	
Commission:	.00	17447.21	
New Accounts:			
Number:	21	158	
Amount:	12000.00	453197.00	
Post Dated Checks:			
Number:	25		13
Amount:	2900.00		2220.00
Returned Checks:	.00		
Promises:			
Number:	0	0	7
Amount:	.00	.00	1828.55
Attempts:	9	42	
Positive Contacts:	5	16	
Other Contacts:	7	25	
Other Activity:	О	123	

This section of the report "Totals For Daily Collector Activity Summary" provides you with the companies daily and monthly totals for the following:

- Payments
- Promises
- Attempts
- Contacts
- Other Activity
- Returned Checks
- Commission
- New Accounts
- Post Dated Checks





Run Date : 03/13/13 2:30:37 Activity Date : 03/13/13

DAILY COLLECTOR ACTIVITY SUMMARY - PART 2

Company : 01 Quantrax RMEx GUI

	Atten	npts MTD	 Posit		acts Othe Today		Oti Activ	her vity MTD	Entered			of Month Number	Returned Checks Today
COLA-JOHN											20.00		
COL1-ANTON	0	1	0	1	0	1	0	2	.00	0	20.00	0	.00
COL2-PETER	0	2		1	0		0						.00
COL3-LUIS	0	0	0	0	0	1	0	3	.00	0	500.00	1	.00
COL5-PAUL	0	0	0	0	0	1	0	2	.00	0	200.00	1	.00
CO10-EDGAR	0	0	0	0	0	1	0	2	.00	0	100.00	1	.00
GUSD-GUS DEMOS	0	0	0	1	0	0	0	0	.00	0	.00	0	.00
	0	0	0	0	0	0	0	0	.00	0	.00	0	.00
HOUS-HOUSE	9	39	5	13	7	20	0	111	2900.00	25	1400.00	9	.00

This report provide an overview of the performance of accounts assigned the designated collector code. It is important to remember the number of accounts worked, promised payments and post dated checks could have been set up by any collector.

This report shows todays totals and month to date totals for the following:

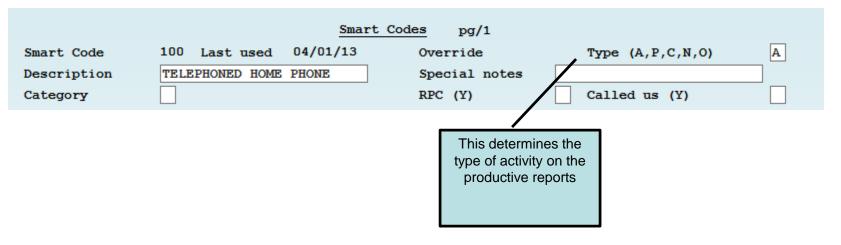
- Contacts
- Other
- Post Dated Checks
- Returned Checks Today

User Productivity – Smart Code Analysis



Date : 03/13/13 2:31:37										Page :	1
		USER	PRODUCTIVI	TY - SMART	CODE ANAL	YSIS					
Company : Quantrax RMEx GUI											
User : TEST1 TEST 1			-Type of A	ctivity Other	Other			-Type of <i>I</i> Positive		Other	Per-
Code Description 002 TEST CONTACT 004 POSITIVE CON	Debtors 5 2	Attempts 0 0		Contacts 5 0	Activity 0 0		Attempts 0 0				
USER TOTALS	7	0	2	5	0	7	0	2	5	0	
LETTERS REQUESTED											
LETTERS REQUESTED-USER	0										

This report provides an overview of the smart codes used by user and breaks them down into categories by debtor and cases. It also shows the number of letters requested by the user.







Date : 3/13/13 2:31:38										Page :	1
		USER PROD	OUCTIVITY -	SMART COL	E SUMMARY	REPORT					
Company : Quantrax RMEx GUI											
Users :			-Type of I	Activity				-Type of a	Activity-		
			Positive	Other	Other			Positive	Other	Other	Per-
Code Description	Debtors	Attempts	Contacts	Contacts	Activity	Cases	Attempts	Contacts	Contacts	Activity	cent
002 TEST CONTACT	6	0	0	6	0	6	0	0	6	0	29
004 POSITIVE CON	5	0	5	0	0	5	0	5	0	0	24
005 TEST NEGATIVE CON	1	0	0	1	0	1	0	0	1	0	5
100 TELEPHONED HOME PHONE	9	9	0	0	0	9	9	0	0	0	43
TOTALS	21	9	5	7	0	21	9	5	7	0	
LETTERS REQUESTED											
TOTAL LETTERS REQUESTED											

This report provides an overview of the smart codes used by all user for that day. It is broken down by activity type at the debtor and case level. Total letter requested is also provided in this report.

Time Management Analysis

USER TOTALS

07:00

08:00



5

0

Date : 3/13/13 2:31:37 Page : USER PRODUCTIVITY - TIME MANAGEMENT ANALYSIS Company : Quantrax RMEx GUI User : TEST1 TEST 1 ----Time---------Type of Activity-----Other Other Positive From To Contacts Activity Cases Attempts Contacts Activity

This report shows, by hour the number of smart codes used. It is broken down by activity type at the debtor and case level.

5

0

0

2





Run Date : 03/13/13
Work Date : 03/14/13
Page

ACCOUNT PROCESSING ANALYSIS FOR - TRAIN1 - TRAIN USERID

Company : Quantrax RMEx GUI

Broken Date	Promises Number	Dated Follow Date Num	w-up Days not mber Worked	New Business	Work Phones	Home Phone only	No Phones	Hot Accounts	Non Collector
01/31/13 01/22/13 01/20/13 01/10/13 12/18/12 11/01/17/12 10/15/12 08/09/12 08/09/12 06/01/12 06/29/12 06/01/12 05/30/12 04/25/12 04/20/12 03/10/12 03/05/12 03/05/12 03/05/12 11/05/11 10/31/11	2 2 1 1 2 2 1 1 2 2 2 2 2 1	02/11/13 06/07/12 12/15/11 12/10/11 11/05/11 11/03/11 10/15/11	1 1 2 1 3 1 4 1 5 3 1 6 7 7 8 9 9 10 11 1 12 13 14 15 18 21 25 30 35 40 45 50 55 60 65 70 75 90 90 +	090000000000000000000000000000000000000	0 0 0 0 0 0 0 0 0 0 0 0 0 0 0 0 0	000000000000000000000000000000000000000	0 0 0 0 0 0 0 0 0 0 0 0 0 0 0 0	000000000000000000000000000000000000000	000000000000000000000000000000000000000
TOTALS	33		9	10	1887	2920	1880	0	0

No Phone Accounts with no Last Worked Date 146

This report is broken down by processing types. The broken promise and dated follow up processing type shows the broken promise and follow up date set on account. All other processing types shows the number of days not worked in each processing type up to 90 and then all account not worked for over 90 days. This report also shows the number of No Phone Accounts with NO last worked date.





Run Date : 03/14/13 Page : 1
Work Date : 03/15/13

ACCOUNT PROCESSING ANALYSIS FOR THE COMPANY

Broken Promises Date Number	Dated Follow-up Date Number	Days not Worked	New Business	Work Phones	Home Phone only	No Phones	Hot Accounts	Non Collector
01/31/13 1	02/11/13 1	1	0	0	0	0	0	0
01/22/13 2	06/07/12 1	2	9	0	0	0	0	0
01/20/13 2	12/15/11 1	3	0	0	0	0	0	0
01/10/13 1	12/10/11 1	4	0	0	0	0	0	0
12/18/12 1	11/05/11 1	5	0	0	0	0	0	0
11/01/12 2	11/03/11 3	6	0	0	0	0	0	0
10/17/12 1	10/15/11 1	7	0	0	0	0	0	0
10/15/12 1		8	0	0	0	0	0	0
08/10/12 3		9	0	0	0	0	0	0
08/09/12 2		10	0	0	0	0	0	0
08/08/12 1		11	0	0	0	0	0	0
06/29/12 1		12	0	0	0	0	0	0
06/01/12 1		13	0	0	0	0	0	0
05/30/12 1		14	0	0	0	0	0	0
04/25/12 1		15	0	0	0	0	0	0
04/20/12 2		18	0	0	0	0	0	0
03/30/12 1		21	0	0	0	0	0	0
03/10/12 1		25	0	0	0	0	0	0
03/05/12 2		30	0	0	0	0	0	0
03/01/12 2		35	0	0	0	0	0	0
02/12/12 1		40	0	0	0	0	0	0
11/05/11 2		45	0	0	0	0	0	0
10/31/11 2		50	0	0	0	0	0	0
10/21/11 1		55	2	0	0	0	0	0
10/12/11 1		60	0	0	0	0	0	0
		65	0	0	0	0	0	0
		70	0	0	0	0	0	0
		75	0	2	0	0	0	0
		90	0	0	0	0	0	0
		90+	0	1891	2931	1880	0	8

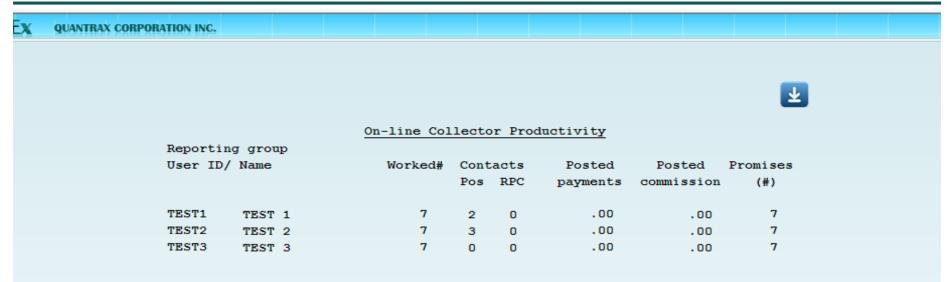
This report is broken down by processing types. The broken promise and dated follow up processing type shows the broken promise and follow up date set on account. All other processing types shows the number of days not worked in each processing type up to 90 and then all account not worked for over 90 days.

Rectangle

Skip Accounts with no Last Worked Date 146
No Phone Accounts with no Last Worked Date 0

Automated Dashboard (today) Option 21



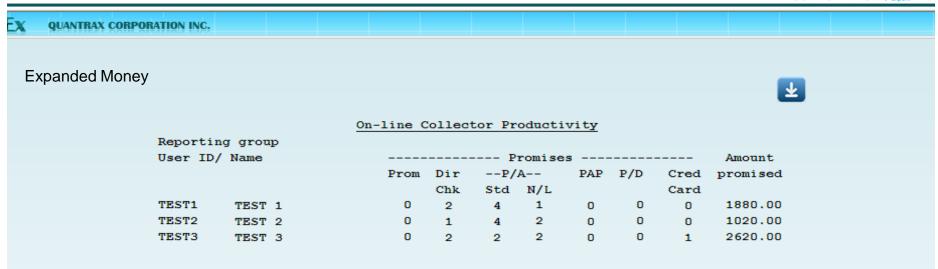


The Automated Dashboard provides On-Line Collector Productivity at a glance and updates automatically. Scrolling through summary, expanded promises and expanded accounts worked.




Automated Dashboard (today) Option 21





This screen shows by user, what type, the number and amount of promises made. If the F9 Payment Arrangement screen is set up with a credit card, it will appear as a standard or N/L payment arrangement on this screen. Only Credit Card Series and one time credit card payments will be listed under the column Credit Card.

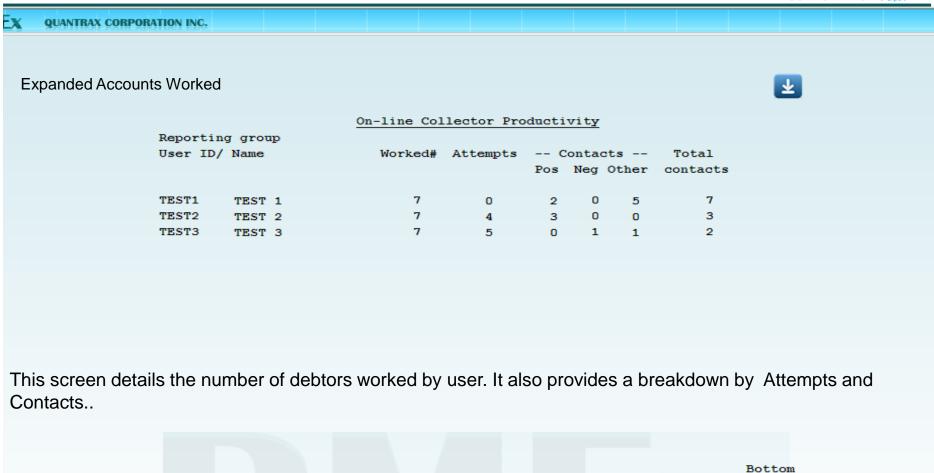


Automated Dashboard (today) Option 21

F7-Exit

F6-Previous





F8-Expand promises



Print Money Detail on Activity Dashboard for Today

Ex	QUANTRAX CORPORATION INC.								
								_	
								<u>*</u>	
			D:1	- C1-4 Ti					
			Display	y Spooled Fi	_				
	File :	QSYSPRT	1			Page/Line	1/2		
	Control					Columns	1 - 78		
	Find								
	*+1+	2+	3+	4 +	5+	+6+.	7+		
	Date : 03/13/13				MON	NEY PROMISES	BY USER		
	Company : Quantrax	RMEx GUI							
		Case#	Туре			Amount	Name		
	User ID : TEST1	TEST 1							
	*	130720001	CREDIT	CARD		100.00	ADAM		
	*	130720003	DIRECT	CHECK		80.00	ADAM		
		130720003	DIRECT	CHECK		80.00	ADAM		
		130720003	DIRECT	CHECK		80.00	ADAM		
		130720003	DIRECT	CHECK		80.00	ADAM		
		130720003	DIRECT	CHECK		80.00	ADAM		
	*	130720005	CREDIT	CARD		60.00	ADAM		
	*	130720007	DIRECT	CHECK		200.00	ADAM		
	*	130720007	DIRECT	CHECK		200.00	ADAM		
	*	130720007	DIRECT	CHECK		200.00	ADAM		
		130720007	DIRECT	CHECK		200.00	ADAM		
		130720007	DIRECT	CHECK		200.00	ADAM		
							Mo	re	
	F3=Exit F12=Cance	F19=L	eft	User Total-ALI	L	1,560.00			
				User Total-TH	TS MONTH	840.00			
						- 10100			

This report details the payments and amount setup today by user. Case numbers with an * indicate payments good for today. The Name column displays the debtors last name. The total for all payments taken today, not just good for today is shown, along with the user total of payments good for this month.

The end of this report will also show the total promises for all users for the day and the total promises for all user good for this month.



Print Money Detail on Activity Dashboard for Balance of Month

X	QUANTRAX CORPORATION INC.								
								<u></u>	
			Display S	pooled 1	File				
	File :	QSYSPRT				Page/Line	1/2		
	Control					Columns	1 - 78		
	Find								
	*+1+2	2 +	3+	.4+	5	.+6+	7	+	
	Date : 03/13/13				MO	NEY FOR BALA	NCE OF MO	NTH	
	Company : Quantrax F	RMEx GUI							
		Case#	Type		Amoun	t Name			
	1	112700001	CC SERIE		50.0	0 JOHN		DOE	
		112710009	CC SERIE	s	400.0			CHRI	
		112512106	DIR.CHK		300.0			JESS	
		112700001	DIR.CHK		400.0			DOE	
		112730128	DIR.CHK		300.0			REBE	
		113560002	DIR.CHK		500.0			rwo	
		113560003	DIR.CHK		200.0			THRE	
		113560005	DIR.CHK		100.0			FIVE	
		L13560088 L30720019	DIR.CHK P/D CHK		400.0 20.0			SHRE STAR	
	•	130720019	•	TALS	2,670.0			20.0	
				TOTALS	2,070.0	P/A CC	-	.0	
				TOTALS		TODAY		. 0	
						100/11		Bottom	
	F3=Exit F12=Cancel	F19=L	eft F20)=Right	F24=Mc	ore keys			

This report details the payments scheduled to post for the month. It provides the Case Number, Payment Type, Amount and Debtor Name.

At the bottom of the report payment amounts are totaled and totals are broken down by payment type.



Thank You
This Concludes the Presentation of
Collector Productivity Reports